

WICHITA AREA TECHNICAL COLLEGE

STUDENT INFORMATION TECHNOLOGY GUIDE

AUGUST 2017

INSIDE THIS GUIDE:

LOGIN TO WATC Student email	<u>P1</u>
STUDENT EMAIL	
myWATC PORTAL TRANSCRIPTS UPDATE PERSON- AL INFO	<u>P2</u>
SCHEDULE AND GRADES WATC EMAIL ON SMARTPHONES WATC REMOTE DESKTOP	<u>P3</u>
WI-FI SETUP STUDENT IT HELPDESK FREE OFFICE365	<u>P4</u>
BLACKBOARD	<u>P5</u>

LOGIN TO A WATC COMPUTER TO GET STARTED

To access the WATC network you'll need to login to a WATC computer from any campus or from mywatc.watc.edu on the Internet.

Your login user name is your first initial with your last name.

For example, John Smith would have the username "jsmith".

If there is more than one person with that user name you will have a number at the end of your login like "jsmith99".

Other user

student1

.....

Sign in to: WATC

How do I sign in to

Forgot my password

If this is your first time logging into the WATC computer system, you will need to reset your password.

If you are **using a WATC Computer** you will see a link below the windows login that says "forgot my password".

If you are **using your own Computer** use the password reset tool from the "Need to reset forgotten/expired password? First Time Login?" link on the MyWATC login page at:

Self Service Reset Password Management

Please choose between one of the SSRPM options below:

Reset your password if you have forgotten your password and would like to r

Welcome to Self Service Reset Password Management. This

rogram will help you reset your password if you have forgotten

https://mywatc.watc.edu

12

Reset your password

Be prepared to provide your username, date of birth, and last four digits of your social security number.

Note: If you did not provide a Social Security Number (SSN) when you enrolled at WATC please leave the SSN box blank.

Password rules are as follows:

- Must be a minimum of 8 characters
- Must contain a minimum of **1 lower** case letter.
- Must contain a minimum of **1 upper** case letter.
- Must contain a minimum of 1 number
- Must contain a special character like
- (!, \$, #, %) Don't use @ or &
- Cannot contain your name, the word "password", or the word "WATC".
- Cannot be a repeat of the last 5 passwords used.

STUDENT EMAIL

When you enroll at WATC, you will be given your own email address. It will contain your user name like jsmith99@watc.edu.

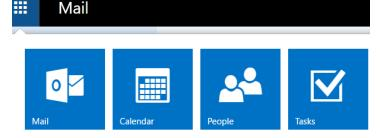
• Outlook
User name:
Password:
⊖ sign in

To check your email, click on the email icon

```
at Email
WATC.edu or inside
```

myWATC.watc.edu

You will then be greeted with a login screen like the one to the left.



Once you are logged in you will see all of your mail and calendar items.

Get your email on your iPhone/iPad/Android/tablet/smartphone. See the "Connect a Smartphone/iPad/Tablet" section of this guide for help.

STUDENT INFORMATION TECHNOLOGY GUIDE

WATC ONE STOP WEB PORTAL

myWATC is the one stop online web portal used by students to access most resources offered by WATC. You can

MyWATC

тy

reach myWATC by clicking on the myWATC icon

on the watc.edu website or you can go direct by

typing https://mywatc.watc.edu into any web browser.

myWATC contains modules for students to check their grades, schedule, financial aid, DegreeWorks, etc.

To login uses the same WATC user name and password discussed on page one of this guide.

Click on the "Student" tab across the top to see all the options.

	₩WAT	C					
WATC	Employee	Faculty	Student	Libr	ary	Financial Aid	Career Services
	Student O Online Lear	ning			Regist	ration Tools	
Notice regal le to access s start date. us) will be av	n to Blackboard rding course col the course conter Read Me First inf vailaqble 7 days b ging In? Get help	nt in Blackboar ormation (inclu pefore the class <u>here</u>	d until the clas iding the syllab s start date.		Loc Ado Cha	listration Status Ik Up Classes I or Drop Classes Inge Class Options Class Schedule	0 0 0 0 0 0

UPDATE PERSONAL INFO

It's important to keep your cell phone, email and home address information updated so that we can keep you informed about critical information important to your academic success and for campus weather closures.

To view/change your personal information please Login to myWATC and locate the "Student Records" block in the center of the Student tab.

Click on "Update My Personal Information".

You will then be presented with the address and phone numbers that we have on file for you.

Ensure these are correct. If not, you must update the information.

TRANSCRIPTS

- 1. Go to our main website by typing watc.edu in a web browser
- 2. Click on forms near the top of the webpage



3. Scroll down toward the middle of the webpage until you see Transcript Request from WATC

4. Click the online link 🦻 icon which will take you to the online Transcript Ordering Center.

5. Read the requirement checklist and when you are ready, click **start** to begin filling out the online request form.

6. You may also print out a hard copy of the transcript request form by clicking on the ¹/₂ icon. Please note that if you make the request by mail, it will take longer to process your request.

WATC USES MICROSOFT SOFTWARE

WATC uses Microsoft Windows 10 and



Microsoft Office 2016 on desktop computers and laptops. Students in many programs are required to use a portable Windows 10 device that can run Microsoft Software. You can check to see if your program requires you to use a personally owned computer by reviewing Academic Policy 5-29. Regardless of program, all adult students must have some sort of digital device (Smartphone OK) that runs a Chrome Browser and Office 365.

<u>Classroom power outlets are limited, please ensure your</u> <u>mobile device can last 6 hours on battery power!!!</u>

Student Records

Search Interactive Schedule

My Class Schedule

My Transcript

Update My Personal Information

Provide Feedback

CHECK SCHEDULE AND FINAL GRADES

Once you start your classes, you will want to see your schedule and grades for each semester.

Login to myWATC as described on the previous page and click on the "My Class Schedule" link in the student records block.

You will be shown the current registration status and schedule for your current semester.

 Search Interactive Schedule
 My Class Schedule *** Printer Friendly
 My Transcript
 My Account Detail
 Apply to Graduate
 Update My Personal Information
 Provide Feedback

You may also check your final grades in myWATC. The official final grades will be posted once your instructor has updated the information for the semester.

If you look at the "Student Grades" block in the student tab, you will

tudent Grades		
		Preferences
The Beginning of Time		Select Another Term V
	No Data Found	Fall 2016 Summer 2016
		0

be given an option to select the term. Select the current term and see how you did. If your schedule or grades do not look correct, contact WATC Student Services.

ADD EMAIL TO YOUR SMARTPHONE / TABLET

The easiest way to get WATC email is on an iPhone/iPad or Android smartphone/tablet. To do this open the email application on your device. You will then need to add a new Email iroebuck@watc.edu "Exchange" account. outlook.office365.com Server Android Devices may vary but usually you may do this by going to "Options" then "Add Ac-Domain count". Account setup iroebuck@watc.edu Follow these steps (some menus may vary): ••••• Email account For Email enter your WATC email address and password 1. Description Exchange You can set up your account in just a few steps If asked for POP, IMAP or Exchange choose Exchange 2. Use SSL ON 3. Enter outlook.office365.com or outlook.com for server Email address jroebuck@watc.edu 4. Leave Domain blank or optional Apple iPhone/iPad 5. Enter your WATC email address again for Username Account setup 6. Enter your Password Incoming server settings 7. Turn SSL ON or if on Android enable "Use secure connection" and "Accept SSL certificates. Accept activation if asked. \jroebuck@watc.edu Username Password

WATC REMOTE DESKTOP CONNECT

You can access your school documents and programs from home just as if you were on campus.

- 🗆 × Remote Desktop -Remote Desktop Connection App Cognect Help

Enter you program's server name such as: health.watc.edu

On a Windows computer go to:

Windows Accessories ->

Start Button->

All Apps ->

If you are a part of specific education program use the servers shown below:

You will be prompted with a screen that looks like a normal login

outlook.office365.com

SSL/TLS

screen at WATC. From there just enter your normal WATC user name and password as you would on campus.

Server

Security type

Once you login, you will have access to the software programs that you normally have at school.

Apple users can install the Remote Desktop application from the Apple App Store.



Health Students	Aviation Students	Manufacturing Students	All Students
health.watc.edu	aviation.watc.edu	man.watc.edu	gen.watc.edu

STUDENT INFORMATION TECHNOLOGY GUIDE

ACCESS WATC's SECURE WI-FI

Select: WATC Student Secure

WATC Student IT Help Desk hours

Monday - Thursday 8:00 AM - 9:00 PM

E-mail: studenthelpdesk@watc.edu

Please provide your name, location, and the

description of your issue in the email/call


Friday 8:00 AM - 5:00 PM

Phone: 316-677-9906

Password: watcis#1

III Verizon 🗢	4:19 PM	ᠠ 🔻 96% 🔳		
Settings	Wi-Fi			
Airplane Mode OFF				
Wi-Fi WATC Student Secure	Wi-Fi			
Bluetooth On	Choose a Network			
Cellular Data	NCAT Guest	÷ 📀		
Personal Hotspot	WATC Secure	₽ 🗢 📀		
Do Not Disturb	✓ WATC Student Secure	₽⇒ 📀		

WATC.EDU/CONTACT/STUDENT-IT-HELP-DESK



WORKFORCE ED CAMPUS INFO FORMS JOBS MORE Admission Inquiries General Inquiries Contact CARE Schedule a Tour Employee Directory Information Directory START F Student IT Help Desk myWATC Alerts Newsletter Signup Fall classes start soon

STUDENTS GET YOUR FREE COPY OF MICROSOFT OFFICE 365

Students: Get Office free from your school

Office 365 Education for Students is available for free to students who are enrolled at qualifying schools. Install Office on up to 5 PCs or Macs and on other mobile devices, including Windows tablets and iPad®.

Get Office for free

More special offers for students



Go to www.office.com/getOffice365

USEFUL TECH LINKS FOR WATC STUDENTS

- WATC's Website: <u>watc.edu</u>
- myWATC Student Portal: <u>mywatc.watc.edu</u>
- Blackboard Online Learning: <u>blackboard.watc.edu</u>
- Financial Aid: <u>watc.edu/financialaid</u>
- Federal Student Aid (FAFSA): <u>fafsa.ed.gov</u>

BLACKBOARD ONLINE LEARNING

Blackboard is used by students to access class documents, assignments, announcements, attendance, and current grades. This is also the place where instructors upload class information and assignments for students.

For some online courses, attendance is measured by logging into Blackboard. Before every semester, login to view all the classes you are enrolled in to be sure it's accurate and that you have access to all the course materials.

BLACKBOARD NAVIGATION

To gain the most out of your college experience at WATC, knowing how to navigate Blackboard is essential. Students will use Blackboard to gain access to all course materials, including class documents, homework and classwork assignments, announcements, attendance and current grades.

Let's start by logging into Blackboard

Type blackboard.watc.edu into your favorite web browser

You should now see the login page for Blackboard

Type your myWATC student username and password

Your Blackboard login is the same as your myWATC login. Please see page 1 of this guide for more details. When you've successfully logged in, you should see all your classes for the current semester under the "My Courses" tab at the top of the page.



←)(→) Im https://blackboard.watc.edu/webapps/portal/execute/tabs/tabAction?tab_tab_group_id=_2_ B My Courses – Blackboard L... 🗡 W/ATC WICHITA AREA TECHNICAL COLLEGE My Courses My Notifications WATC Announcements

BLACKBOARD.WATC.EDU

System & Course Announcements

W/ATC	Blackboard learn.*
USERNAME:	
PASSWORD:	
Login	Forgot Your Password?

GOOGLE Chrome is the preferred web browser for Blackboard!!!



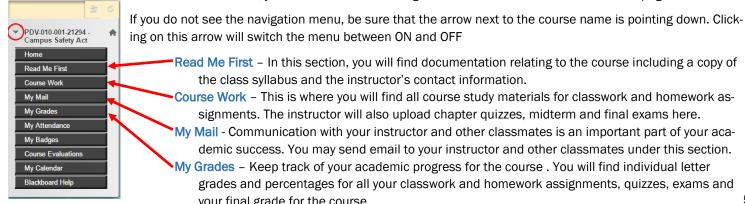


Get Blackboard Mobile Learn free app on iPhone or Android

- Download and Install App 1.
- 2. Open and connect to WATC
- З. Login with your WATC username

Click the course name to access all of its class materials

Once inside the course, you should now see a navigation menu on the left hand side of the page




ing on this arrow will switch the menu between ON and OFF

Read Me First – In this section, you will find documentation relating to the course including a copy of the class syllabus and the instructor's contact information.

Course Work - This is where you will find all course study materials for classwork and homework assignments. The instructor will also upload chapter quizzes, midterm and final exams here.

My Mail - Communication with your instructor and other classmates is an important part of your academic success. You may send email to your instructor and other classmates under this section. My Grades - Keep track of your academic progress for the course . You will find individual letter

grades and percentages for all your classwork and homework assignments, quizzes, exams and your final grade for the course.



Get Microsoft Office for FREE. (No, really.)

Get a complete version of the latest Microsoft Office from your school, to use for as long as you're a student here. You can even install it on up to five PCs or Macs and on other mobile devices.

Get your free Office at WATC.edu/GetOffice365

